### School Strategic Plan & Preparing for Budget Development

GO Team Business Meeting #3

E. Rivers Elementary School November 18, 2024

#### Agenda

Review of Strategic Plan and priorities progress *Strategic Plan Updates* Preparing for the Budget Development *Rank Strategic Priorities* School Counseling Review & Reflection



#### **Timeline for GO Teams**

You are **HERE** 



#### Fall 2021

GO Team Developed 2021-2025 Strategic Plan



#### Summer 2024

School Leadership completed Needs Assessment and defined overarching needs for SY24-24



#### August 2024

School Leadership completed 2024-2024 Continuous Improvement Plan



#### Sept. - Dec. 2024

Utilizing current data, the **GO Team** will review & possibly update the school strategic priorities and plan



#### **Before Winter Break**

**GO Team** will take action (vote) on the school's strategic plan and vote on the ranked strategic plan priorities for SY25-26 budget discussions.

### School Counseling Overview & Feedback

• Ms. Tamika Witcher, School Counselor

# Continuous Improvement Plan

	Our Overarching Needs: Elementary & Middle Schools	
Literacy:	Numeracy:	Whole Child & Intervention:
Inconsistent practices and philosophies for teaching	Lack of intentional focus during PLC meetings to internalize	Teachers have had inconsistent training and monitoring.
reading within and across grade levels.	standards and to identify and correct student misconceptions.	Goals

SMART Goals ( Elementary and Middle Schools)							
The percentage of students who score proficient and above on GMAS will increase by three percent from 55% in '24 to 58% in '25.	The percentage of students who score proficient and above on Spring MAP will increase by three percent from 46% in '24 to 49% in '25.	The percentage of students who report to liking school will increase by 5%, from 65% in '24 to 70% in '25 and the percentage of students who report that students treat each other well will increase by 5% from 55% in '24 to 60% in '25.					

	Progress Monitoring Measures						
- Aimsweb Data	-AIMSweb data						
MAP Growth	-MAP Growth	-number of student participation in student clubs					
Common Assessments	-Common Assessment in Envision						
bi-weekly Learning Walks to focus on small groups,	-biweekly Learning Walks to focus on small groups and						
Fundations, and	differentiation						

#### Presentation title

		Elementary &	Middle Schools Literacy CIP Goa	l:		
The percent	tage of students who <u>sco</u>	re at proficient and ab	ove will increase by three percen	t from 55% in Spring '24 to 58% in §	pring '25.	
Action Step	Person/Position Responsible	Timeline of Implementation	Method for Monitoring Implementation	Method for Monitoring Effectiveness	Funding Source	APS 5
Revise pacing guides during PLC meetings <b>to include strategies for</b> <b>re-teaching</b>	PLC Chairs Instructional Coach IB Coordinator Greeson & Harrell	August 2024-April 2025	-50% of PLC time will involve strategy study and share -90% of lessons will follow pacing guides - % of small group instruction will reflect re-teaching	-60% of students will meet projected MAP RIT growth for MAP Reading - PLC meeting minutes	NA	C & I Data
implement science of reading strategies to include Flyleaf, Heggerty, Morpheme Magic	PLC Chairs RAL Coach Greeson & Harrell	August 2024-April 2025	-100% of students will be placed into appropriate FlyLeaf groups based on assessment data	-60% of students will meet projected MAP RIT growth for MAP Reading	NA	C & I Data
Implement differentiated small groups to <b>include guided reading</b> and re-teaching	Classroom teachers Admin	August 2024-April 2025	->60% of learning walks will include small group instruction	-60% of students will meet projected MAP RIT growth for MAP Reading	NA	Personalized Learning
Build-in time for remediation in the master schedule and in teacher lesson plans	RAL Coach PLC Chairs Greeson & Harrell	August 2024-April 2025	-At least 60 minutes/month will be reserved for remediation	->75% of students will score >70% on unit compon assessments Act	ion Plans	C & I Personalized Learning
Integrate subject-specific content and vocabulary (e.g., SS & Science) into reading instruction	Instructional Coach IB Coordinator PLC Chairs	August 2024-April 2025	-at least 75% of nonfiction texts relate to current IB units -pacing guides and lesson plans	->75% of students will score >70% on unit common assessments	NA	C&I
Identify and utilize "Lab Classrooms" for science of reading modeling	RAL Coach PLC Chairs Admin	August 2024-April 2025	-at least 85% of teachers will visit a lab class each quarter	60% of students will meet projected MAP RIT growth for MAP Reading	NA	C & I

	Additional Action Steps required for subgroup populations.							
Action Step	Person/Position Responsible	Timeline of Implementation	Method for Monitoring Implementation	Method for Monitoring Effectiveness	Funding Source	APS 5		
SWD teachers and SWD co-teachers will have dedicated time for common planning and on-going training	SELT cluster Inclusion specialist	quarterly	-75% of classroom observations will include differentiated tasks for SpEd students in co-taught setting	-60% of SWD will meet projected RIT growth in MAP Reading	NA	Personali zed Learning		
Schedule targeted EIP push-in supports in under-performing groups (i.e., Hispanic and black) using ESOL teachers	EIP & ESOL Teachers classroom teachers	August 2024-April 2025	-75% of classroom observations will include EIP students working in small group with teacher	-60% of EIP students will meet projected RIT growth in MAP Reading	NA	Personali zed Learning		
SELT reviews plans and data with SpEd and co-teachers	Giles	August 2024-April 2025	-100% of SpEd students will have data toward progress monitoring goals	-60% of SWD will meet projected RIT growth in MAP Reading	NA	Whole Child & Interventi on		
Implement bridging to increase vocabulary mastery in DLI classrooms	DLI Teachers Instructional Coach Greeson & Harrell	August 2024-April 2025	-daily lesson plans include specified vocabulary for bridging	-60% of DLI students will meet projected RIT growth in MAP Reading ->75% of students will score >70% on unit common assessments	NA	C & I		

	Elementary & Middle Schools Numeracy CIP Goal:								
The percentage of	The percentage of students who score at proficient and above on Spring MAP will increase by three percent from 46% in Spring '24 to 49% in Spring '25.								
Action Step	Person/Position Responsible	Timeline of Implementation	Method for Monitoring Implementation	Method for Monitoring Effectiveness	Funding Source	APS 5			
Conduct standard, unit, lesson internalization	PLC Chairs Instructional Coach Greeson & Harrell	August 2024-April 2025	-at least 80% of math units will utilize the internalization process -100% of teachers will administer math common assessments	->75% of students will score >70% on unit common assessment-	NA	C&I			
Facilitate bi-weekly data meetings	PLC Chairs Instructional Coach Greeson & Harrell	August 2024-April 2025	->95% of teachers will collect and analyze data from math common assessments ->30% of all PLC meetings will include data analysis	-60% of students will meet projected MAP RIT growth for MAP Math	NA	Data & Personali zed Learning			
Utilize small groups to focus on differentiation	classroom teachers administration	August 2024-April 2025	->60% of learning walks will include small group instruction	-60% of students will meet projected MAP RIT growth for MAP Math	NA	Personali zed Learning			
Include learning targets and success criteria with daily lesson plans.	classroom teachers administration	August 2024-April 2025	90% of weekly lesson plans will include the action step.	-60% of students will meet projected MAP RIT growth for MAP Math	on Plans	C & I			

	Additional Action Steps required for subgroup populations.								
Action Step	Person/Position Responsible	Timeline of Implementation	Method for Monitoring Implementation	Method for Monitoring Effectiveness	Funding Source	APS 5			
Schedule targeted EIP push-in supports in under-performing groups (i.e., Hispanic and black) using ESOL teachers	EIP & ESOL Teachers classroom teachers	August 2024-April 2025	-75% of classroom observations will include EIP students working in small group with teache	-60% of EIP students will meet projected RIT growth in MAP Math	NA	Personalized Learning			
SELT reviews plans and data with SpEd and co-teachers	SELT - Giles	August 2024-April 2025	-100% of SpEd students will have data toward progress monitoring goal	-60% of SWD will meet projected RIT growth in MAP Math	NA	Personalized Learning			
Implement bridging to increase vocabulary mastery in DLI classrooms	DLI Teachers Instructional Coach Greeson & Harrell	August 2024-April 2025	-daily lesson plans include specified vocabulary for bridging	-60% of DLI students will meet projected RIT growth in MAP Reading ->75% of students will score >70% on unit common assessments	NA	C & I			

#### Presentation title

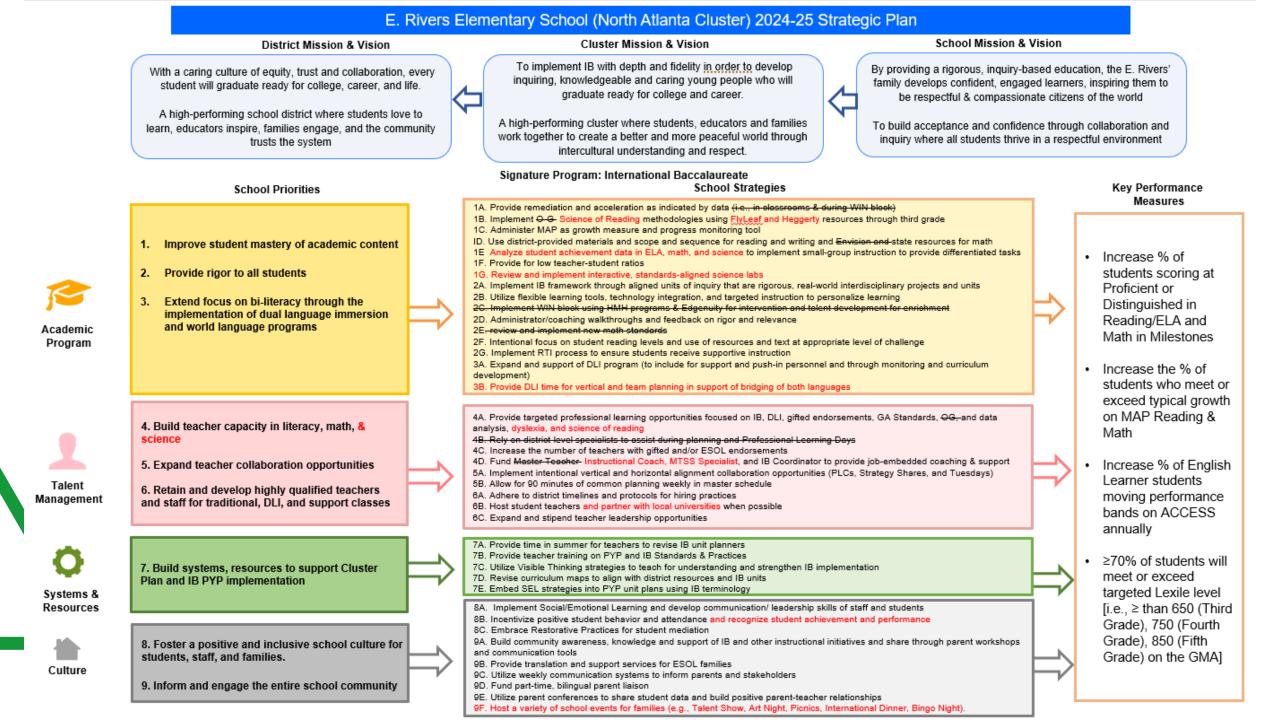
		Whole Cl	nild & Intervention CIP Goal:			
The percentage of students who rep	ort liking school will incr	•		entage of students who report that s	students treat each o	other well will
Action Step	Person/Position Responsible	Timeline of Implementation	<mark>% from 55% in '24 to 60% in '25.</mark> Method for Monitoring Implementation	Method for Monitoring Effectiveness	Funding Source	APS 5
Teach Second Step and SEL strategies for staff	SEL Coordinator & Admin SEL CLL support		100% of teachers will maintain active Second Step accounts in digital platform	The number of discipline incidents/referrals will decrease by 15%, down from 32 complete incidents/referrals in 23-24	NA	C & I
Utilize PBIS incentives using Roars Bucks and the Roars Store & Lion's Den	Admin MTSS Specialist	August 2024 - May 2025	Behavior referrals to admin Number of students participating in the Lion's Den and Roar's Store	The number of discipline incidents/referrals will decrease by 15%, down from 32 complete incidents/referrals in 23-24	PTA & Behavior Incentives	Whole Child
Positive phone calls from admin and/or staff to students who are modeling desired behavior	Admin Staff	August 2024 - May 2025	Excel spreadsheet of student with demographic info	At least 25% of enrollment will be recognized each 9 weeks.	NA	Whole Child
Incentivize lunchroom and bus behavior with rewards	Admin MTSS Specialist Lunch monitors Bus Drivers	August 2024 - May 2025	at least 80% of all classes will receive lunchroom rewards	The number of discipline referrals from lunchtime will decrease by 25% from last year	PTA & Behavior Incentive	Whole Child
Monthly and quarterly student recognitions - AR, IB Students of the Month, MAP growth	Admin Media Specialist Instructional Coach	August 2024 - May 2025	At least two celebrations per month	At least 25% of enrollment will be recognized each weeks	PTA & Behavior	Whole Child
Increase participation in student clubs and extracurricular activities	Club sponsors	August 2024 - May 2025	Student list and meeting schedules	a 25% increase of club offerings	NA	Whole Child
Implement Lion's Pride Walls to recognize positive dispositions and personal achievements	Admin MTSS Specialist	August 2024 - May 2025	100% of classroom doorways will display students being recognized	At least 25% of enrollment will be recognized each 9 weeks.	NA	Whole Child
Implement a formal structure for lunch bunch/breakfast club	Admin MTSS Specialist Counselor Social Worker	August 2024 - May 2025	5 - 10 students per quarter per adult	At least 25% of enrollment will be recognized each 9 weeks.	NA	Whole Child

#### Presentation Ti<u>tle</u>

E. Rivers Elementary K – 5 Science Goals The percentage of students who score proficient and above will increase by 25% from 29% to 54%.									
	Responsible	Implementation	Implementation	Effectiveness	Source				
Revise pacing guides to align	Admin - Harrell	August 2024 –	50% of PLC time (bi-weekly) will	PLC agenda and meeting	N/A	Data			
with GaDoe Inspire Units and	Instruction	March 2025	involve unit internalization and data	minutes.		WCI			
internalize them during PLC	Coach		analysis reviews.			C & I			
meetings	IB Coordinator			50% of the 5th-grade students					
			100% of lessons will follow the pre-	will meet their projected MAP					
			set science pacing guide.	RIT growth target for Science					
				MAP Growth.					
Develop, administer, and	Admin - Harrell	August 2024 –	100% of the unit plans will include	>80% of students will score 70%	Quote	Data			
analyze common assessments	Instruction	March 2025	common assessments formative	or higher on common unit	\$1800	WCI			
in online platforms and	Coach		and summative assessments.	assessments.	faul at	C&I			
include higher DOK items	IB Coordinator				(3 <sup>rd</sup> -5 <sup>th</sup> grades)				
					grades)				
Implement targeted	Admin – Harrell	August 2024 –	60% of learning walks will include	50% of the 5th-grade students	N/A	Personalize			
strategies for EL students in	Classroom	March 2025	small group instruction.	will meet their projected MAP		learning			
small groups to include	Teachers			RIT growth target for Science					
science text and interactive			Evidence of practice will be noted in	MAP Growth.					
notebooks			weekly small group lesson plans.						
Implement bi-weekly science	Admin - Harrell	August 2024 –	At least 45 minutes biweekly will be	>70% of students will score 70%	N/A	C & I			
planning to review data and	Classroom	March 2025	reserved for science data review	or higher on common unit		Personalize			
internalize the units and lab	Teachers		and unit internalization.	assessments.		learning			
materials.	Instructional								
	Coach								
Integrate science-specific	Admin-Harrell	August 2024 –	At least 75% of nonfiction texts	>70% of students will score 80%	N/A	C & I			
content and vocabulary into	Teachers	March 2025	relate to current IB Units.	or higher on common unit					
reading instruction utilizing	Instruction			assessments.					
achievement-level	Coach		Pacing guides and lesson plans						
descriptors.									
Implement lab activities to	Admin-Harrell	August 2024 –	100% of classrooms will participate	50% of the 5th-grade students	EREF	C & I			
reinforce the science	Teachers	March 2025	in HTHT twice every 9 weeks.	will meet their projected MAP					
standards utilizing virtual labs	Instructional			RIT growth target for Science					
in Gizmos and hands-on labs	Coach		100% of classrooms will participate	MAP Growth.					
in the classroom.			in classroom lab activities per unit.						

### **Data Discussion**

# **Strategic Plan Progress**





Talent

Culture

#### E. Rivers Elementary School (North Atlanta Cluster) 2024-25 Strategic Plan School Mission & Vision Cluster Mission & Vision District Mission & Vision To implement IB with depth and fidelity in order to develop By providing a rigorous, inquiry-based education, the E. Rivers' With a caring culture of equity, trust and collaboration, every inquiring, knowledgeable and caring young people who will family develops confident, engaged learners, inspiring them to student will graduate ready for college, career, and life. graduate ready for college and career. be respectful & compassionate citizens of the world A high-performing school district where students love to A high-performing cluster where students, educators and families To build acceptance and confidence through collaboration and learn, educators inspire, families engage, and the community work together to create a better and more peaceful world through inquiry where all students thrive in a respectful environment trusts the system intercultural understanding and respect. Signature Program: International Baccalaurea School Strategies Key Performance School Priorities Measures 1A. Provide remediation and acceleration as indicated by data 1B. Implement Science of Reading methodologies using FlyLeaf and Heggerty resources through third grade 1C. Administer MAP as growth measure and progress monitoring tool Improve student mastery of academic content 1. ID. Use district-provided materials and scope and sequence for reading and writing and state resources for math Increase % of 1E Analyze student achievement data in ELA, math, and science to implement small-group instruction to provide differentiated tasks students scoring at Provide rigor to all students 2. 1F. Provide for low teacher-student ratios 1G. Review and implement interactive, standards-aligned science labs Proficient or 2A. Implement IB framework through aligned units of inquiry that are rigorous, real-world interdisciplinary projects and units 3. Extend focus on bi-literacy through the Distinguished in 2B. Utilize flexible learning tools, technology integration, and targeted instruction to personalize learning implementation of dual language immersion Reading/ELA and 2C. Administrator/coaching walkthroughs and feedback on rigor and relevance and world language programs Academic 2D. Intentional focus on student reading levels and use of resources and text at appropriate level of challenge Math in Milestones 2E. Implement RTI process to ensure students receive supportive instruction Program 3A. Expand and support of DLI program (to include for support and push-in personnel and through monitoring and curriculum development) Increase the % of 3B. Provide DLI time for vertical and team planning in support of bridging of both languages students who meet or exceed typical growth on MAP Reading & 4A. Provide targeted professional learning opportunities focused on IB, DLI, gifted endorsements, GA Standards, OG, and data 4. Build teacher capacity in literacy, math, & Math analysis, dyslexia, and science of reading science 4B. Increase the number of teachers with gifted and/or ESOL endorsements 4C. Fund Instructional Coach, MTSS Specialist, and IB Coordinator to provide job-embedded coaching & support Increase % of English 5. Expand teacher collaboration opportunities 5A. Implement intentional vertical and horizontal alignment collaboration opportunities (PLCs, Strategy Shares, and Tuesdays) 5B. Allow for 90 minutes of common planning weekly in master schedule Learner students 6. Retain and develop highly gualified teachers 6A. Adhere to district timelines and protocols for hiring practices moving performance Management 6B. Host student teachers and partner with local universities when possible and staff for traditional, DLI, and support classes bands on ACCESS 6C. Expand and stipend teacher leadership opportunities. annually 7A. Provide time in summer for teachers to revise IB unit planners 7B. Provide teacher training on PYP and IB Standards & Practices ≥70% of students will 7C. Utilize Visible Thinking strategies to teach for understanding and strengthen IB implementation 7. Build systems, resources to support Cluster meet or exceed Plan and IB PYP implementation 7D. Revise curriculum maps to align with district resources and IB units 7E. Embed SEL strategies into PYP unit plans using IB terminology targeted Lexile level Systems & Resources [i.e., ≥ than 650 (Third 8A. Implement Social/Emotional Learning and develop communication/ leadership skills of staff and students 8B. Incentivize positive student behavior and attendance and recognize student achievement and performance Grade), 750 (Fourth 8C. Embrace Restorative Practices for student mediation Grade), 850 (Fifth 9A. Build community awareness, knowledge and support of IB and other instructional initiatives and share through parent workshops 8. Foster a positive and inclusive school culture for and communication tools Grade) on the GMA] students, staff, and families. 9B. Provide translation and support services for ESOL families 9C. Utilize weekly communication systems to inform parents and stakeholders

9. Inform and engage the entire school community

9D. Fund part-time, bilingual parent liaison 9E. Utilize parent conferences to share student data and build positive parent-teacher relationships

9F. Host a variety of school events for families (e.g., Talent Show, Art Night, Picnics, International Dinner, Bingo Night).

# Action on the Updated Strategic Plan


The GO Team needs to **TAKE ACTION (vote)** on its updated Strategic Plan. After the motion and a second, the GO Team may have additional discussion. Once discussion is concluded, the GO Team will vote.

# Preparing for Budget Development

# Discussion

#### **Strategic Plan Priority Ranking**

In preparation for the 2025-2026 Budget Development (January–March 2025), the GO Team needs to rank its Strategic Plan Priorities. Use the next slide to capture the priority ranking.



## Strategic Plan Priority Ranking

Insert the school's priorities from Higher to Lower

#### Higher

Lower

- 1. Provide rigor to all students
- 2. Improve student mastery of academic content
- 3. Retain and develop highly qualified teachers and staff for traditional, DLI, and support classes
- 4. Build teacher capacity in literacy, math, & science
- 5. Expand teacher collaboration opportunities
- 6. Foster a positive and inclusive school culture for students, staff, and families
- 7. Build systems, resources, to support cluster plan to include IB implementation
- 8. Expand focus on bi-literacy through the implementation of dual immersion language and world language program
- 9. Inform and engage the entire school community




#### Action on the Strategic Plan Priorities

The GO Team needs to **TAKE ACTION (vote)** on its ranked Strategic Plan Priorities. After the motion and a second, the GO Team may have additional discussion. Once discussion is concluded, the GO Team will vote.

# Where we're going

At our next meeting we will begin the discussion of the 2025-2026 budget.

Let me or the Chair know of any additional information you need for our future discussion.





## Thank you

